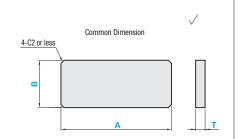
Welded Mounting Plates / Brackets

Center Symmetrical Type

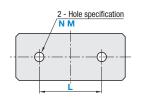
 \bigcirc As opposed to the "Dimension Configurable Type" on the next page, the external dimension tolerance guarantee is ± 1.0 .

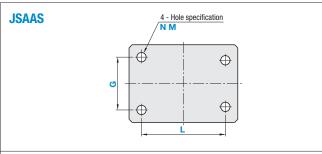


Part I	Number							
Туре	Material Symbol	Material	Surface Treatment					
	SP	Low Carbon	_					
	SPU	Steel	Trivalent Chromate (Clear)					
ICDAC	SPK	0	Trivalent Chromate (Black)					
JSDAS	AM		_					
JSAAS	AMW	5052 Aluminum Alloy	Anodize (Clear)					
JSHDS	AMB		Anodize (Black)					
	SUD	304 Stainless Steel (Passivated 2B)	_					
0 4.5 thicknes	s type is Low Car	rbon Steel material.						



JSDAS

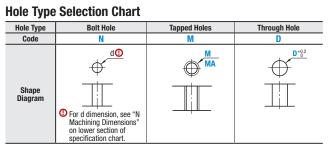




JSHDS

4-Hole specification
N M
D-0-2

4-Hole specification



Specifications

1. Burr height 0.1 or less

- Machining Limits
 2. There are machining limits for thickness
- There are machining limits for thickness between holes, and hole and edge (Ex. b on right Fig.). For machining limits, see P.3893



Part Number		Specify 1 mm		Sele		C	Hole Specification Code /	D		
Туре	Material Symbol	Α	В	'	L	u	Specify Method	U		
JSDAS JSAAS	SP SPU SPK	10–200	10–100	Low Carbon Steel (Low Carbon Steel)	5052 Aluminum Alloy 304 Stainless Steel	Specify		N (Bolt Hole) ① 3, 4, 5, 6, 8, 10 (Select)	3-30	
JSHDS	AM AMW AMB SUD	10-200	10-100	2.3 3.2 4.5	2.0 3.0 4.0	1 mm ln	crement	M (Tapped Holes) 3, 4, 5, 6, 8, 10 (Select)	(Specify 0.5 mm Increment)	

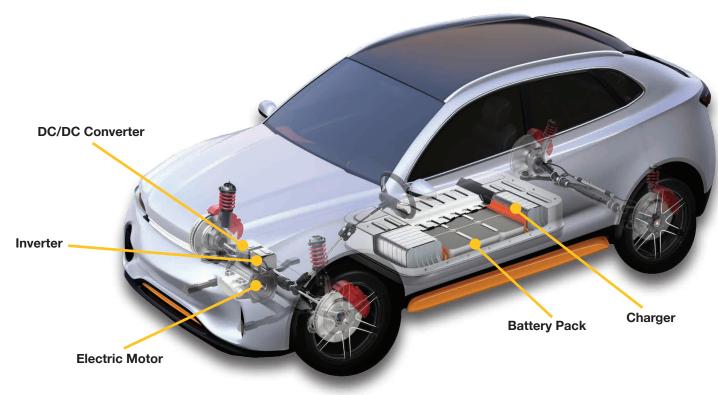
① N Machining Dimension												
N Specified Value	3	4	5	6	8	10						
Through Hole Dia. (d)	3.5	4.5	5.5	6.5	9	11						

吊	Part Number Example	Part Number] [A		R.]_	- T				G		Hole Specifying Code,	_	D		
رعل		Part Number	-	Material Symbol	7			-		•		-		"		Nominal Value		-	
		JSDAS	-	SP	٠.	A80	-	B40	-	T3.2	-	L30			-	N4	_		-
		JSAAS	-	SPU	-	A100	-	B50	-	T2.3	-	L90	-	G40	÷	M3			
		ICUDO		CUD		A400		DOO		TOO		1.00		CCO		ME		Dan	



ENERGIZE WITH MISUMI

If 7,000 cells can power your EV at breathtaking speeds, then imagine the possibilities with MISUMI's 23,000,000 part numbers, 2,900 industrial commodity brands and 80 Sextillion part configurations. MISUMI has been supporting the EV industry with breakthroughs in quality, cost and time not obtainable through existing supply chains.



ENERGIZE YOUR FACTORY

MISUMI's **24 GLOBAL FACTORIES** and millions of industrial components from key manufacturers provides a **ONE STOP SHOP** for EV factory automation.





Order with ease using MISUMI's simplified Web Ordering System or connect directly via EDI and/or PunchOut to improve order efficiency



SAVE DESIGN TIME with configuration software, RAPID DESIGN, which generate CAD models for download along with instant quote and delivery details



REDUCE DOWNTIME with MISUMI's extensive inventory of maintenance and repair products from thousands of leading manufacturers



Call, or email, and chat with our engineering support staff

Public Company

\$3 Billion in Sales 240,000 Customers 10,000+ Employees

Global Footprint

24 Manufacturing Facilities
14 Distribution Centers
62 Sales Offices

Manufacturer & Distributor

21.7 Million Components80 Sextillion Part Configurations3,000+ Brands

