
Casters with Leveling Mounts

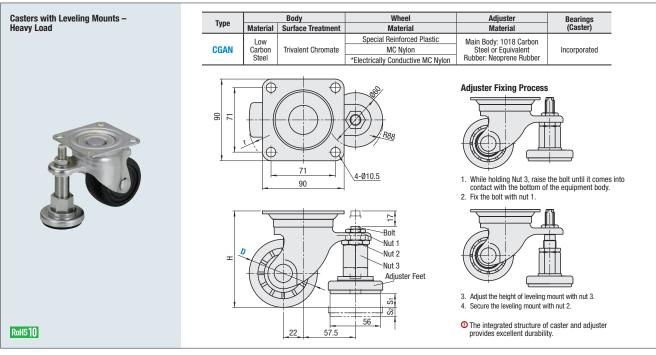
Medium Load / Heavy Load





Tuna	Во	dy	Wheel	Adj	Bearings		
Туре	Material	Surface Treatment	Material	Material	Surface Treatment	Swiveling	Wheel
CMAS	Low Carbon Steel	Trivalent Chromate	Reinforced	1018 Carbon Steel or Equivalent	Trivalent Chromate	Incorporated	Incorporated
CMASS	304 Stainless Steel	_	Nylon	304 Carbon Steel	_		
.15.16		Z 20	45		X View 75 75 80 102		102

Part Number		Wheel Material	u	_	_	Δ.	v	c	c	M	0	4		В	_	_	Allowable Load
Туре	D	Wileel Waterial	п	Г	A ₁	A ₂	, r	3 1	32	IVI	£	u		В	-	'	(N)
CMAS	50	F	74	100	00	75	40	15	15	10	19.6	-11	2.2	45	46	70	2500
CMASS	65	Reinforced Nylon	95	102		/5	40	15	15 15	16	18.8	- 11	3.2	45	51	82	2500



Part Number		Wheel Material	н	S ₁		v		Allowable Load	
Туре	D	wheel material	п	31	S ₂	_ ^	Г	N	
0041	65	P Reinforced Plastic	92	10	8		56	3000	
CGAN	75	M MC Nylon D Conductive MC Nylon	106	15	10	56	61	4000	

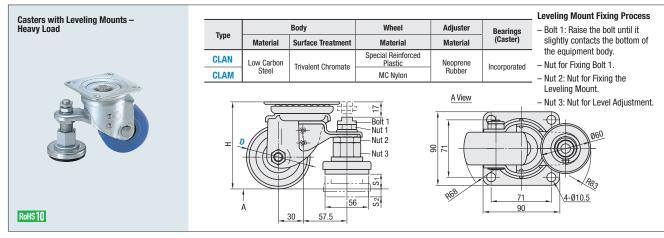


Part Number	-	Wheel Materi
CMAS65	-	F
CGAN75	-	P

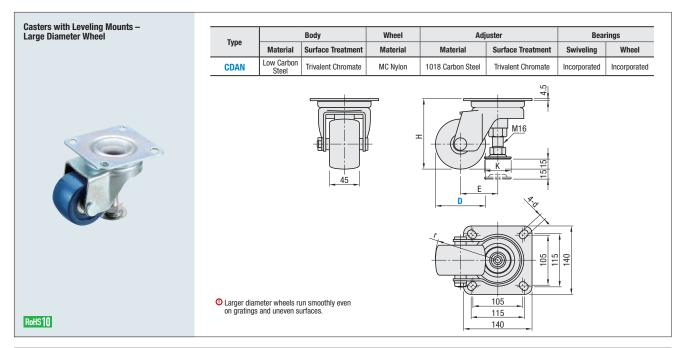
Casters with Leveling Mounts

Heavy Load / Large Diameter Wheel





Part Number			c	c	Allowable Load	
Туре	D	п	3 1	3 ₂	N	
CLAN	65	92	10	8	2942	
CLAM	75	106	15	10	3923	



Part Num	ber	Wheel Meterial		_	-		Allowable Load (Al)	
Туре	D	Wheel Material	n u		E	ŗ	Allowable Load (N)	
ODAN	75 100 MC Nylon	120	44.5	56	95	2000		
CDAN		145	11.5	65	116	3000		





^{*}Specific Volume Resistivity of Electrically Conductive MC Nylon: 10²–10⁴ Ω ·cm or Less