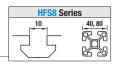
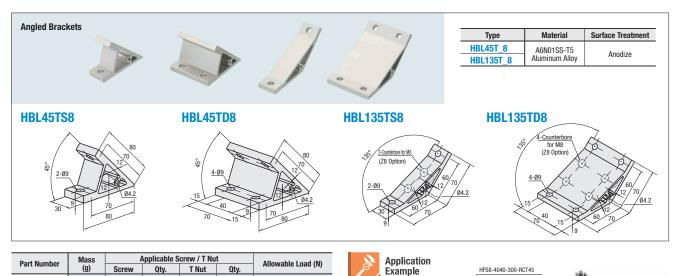
Thin Brackets

Slot Type: HFS8 Series (Aluminum Extrusions 40, 80 Square)





	Part Number	Mass		Applicable S	t	Allowable Load (N)	
		(g)	Screw	Qty.	T Nut	Qty.	Allowable Loau (N)
	HBL45TS8	88	CBM8-20	2	HNTT8-8	2	2058
	HBL45TD8	204		4		4	2940
	HBL135TS8	103		2		2	2058
	HBL135TD8	240		4		4	2940



Aluminum Extrusions & Brackets

Part Number Part Number

Part Number	Part Number	- (C, SET, SST, SEU, SSU, SEP, SSP, Z8)
Alterations	HBL45TS8	- SET

Alterations	Code	Spec.	Applicable Brackets
Mounting Hole Alteration for Cover	C	Adds taps on a bracket for cover mounting. (M5 on Both Sides, Depth 15 mm) (Mounting screw P.2861 HCBM)	HBL45TS8 HBL135TS8
135° Bracket	Z8	135° Bracket Adds two counterbored holes on HBL135T_8. (Applicable screw: M8)	HBL135TS8
Counterboring	20	Not available in combination with Applicable Screws and Nuts.	HBL135TD8

Alterations	Code	Spec.			Applicable Brackets
	SET SST Stainless Steel	Applicable screws and nuts for fixing the brackets on extrusions come in a set.			HBL45TS8
	SEU	(Ex.) W	hen HBL45TS	IIDETOTOO	
	Pre-Assy. Insertion	Code	Screws	Nuts	
	Spring Nuts SSU Pre-Assy. Insertion Spring Nuts Stainless Steel SEP Post-Assy. Insertion	SET	CBM8-15	HNTT8-8	HBL45TD8
Applicable		SST	SCB8-15	HNTTSN8-8	
Screws &		SEU	CBM8-15	HNTU8-8	
Nuts Set		SSU	SCB8-15	SHNTU8-8	HBL135TS8
		SEP	CBM8-15	HNTP8-8	
		SSP	SCB8-15	SHNTP8-8	
	Spring Nuts	When specifying other than HBL45TS8, check for the applicable screws and nuts.			
	SSP Post-Assy. Insertion Spring Nuts Stainless Steel				HBL135TD8

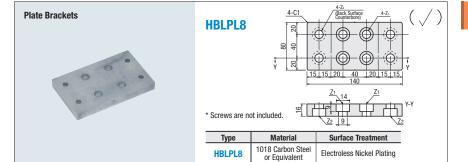
Application

Add tapping at the end of frame and

fixes the plate bracket using four counterbores at the center.

i i

安安安县



HBLPL8

Electroless Nickel Plating

Part Number	Extrusions	Z ₁	Z ₂	Mass	<
		Applicable Screw		(g)	,
HRI PI 8	8080	M8	M8	1240	





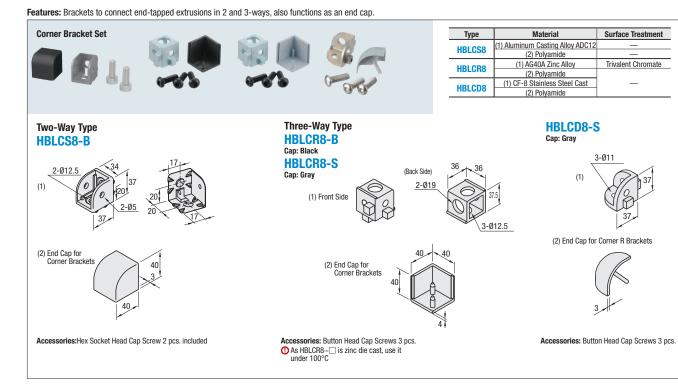


Alteration	Code	Spec.
Through Hole DC A A A 2 A A 2	DC	Add a through hole. DC=Hole Dia. 1 mm Increment ① 10≤DC≤20 Ordering Code: DC12

Corner Brackets

Slot Type: HFS8 Series (Aluminum Extrusions 40, 80 Square)





Doub Number	Mass	Include	Allowable Load		
Part Number	(g)	Screw	Quantity	(N)	
HBLCS8-B	64	CBS12-30	2	800	
HBLCR8-B	84	- CBS12-30	3	1623	
HBLCR8-S	84			1623	
HBLCD8-S	64	Button Head Cap Screw M12 x 30	3	3026	



