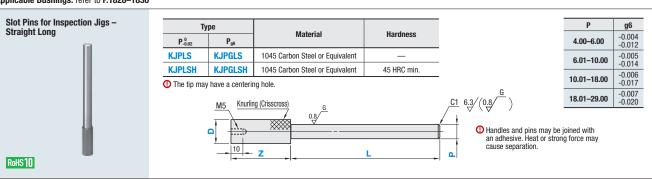
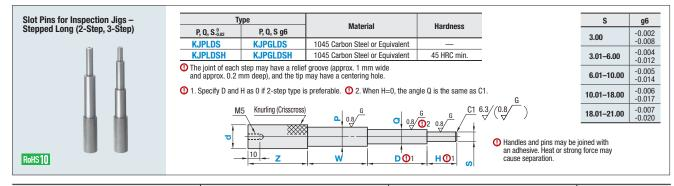
Slot Pins for Inspection Jigs

Straight Long / Stepped Long (2-Step, 3-Step)

Feature: Suitable when inspecting workpiece with depth. Applicable Bushings: refer to P.1828–1830



Part Number		В				P-0.02 Avai	lable Types		P _{g6} Available Types											
		0.01mm		Z	KJPLS		KJPLSH		KJPGLS		KJPGLSH									
Туре	D	Increment	Increment		L50-100	L101-150	L50-100	L101-150	L50-100	L101-150	L50-100	L101-150								
(P _{-0.02})	12	4.00-10.00		(When P~12)	(When P~12)	(When P~12)	(When P~12)	(When P~12)	(When P~12)	(When P<12)	(When P<12)		•	_	•	_	•	_	•	_
KJPLS KJPLSH	16	6.00-14.00		30 40 50		•	•	•	•	•	•	•	•							
(P _{g6}) KJPGLS	20	10.00-18.00	(When P≥12)		•	•	•	•	•	•	•	•								
KJPGLS	25	15.00-23.00	50–150		•	•	•	•	•	•	•	•								



Part N	lumber	1 mm In	crement	0.01 mm P≥0	Z	
Туре	d	W, D	Н	P, Q	S	
P, Q, S.0.02	12	0	0	4.00-10.00	3.00-9.00	
KJPLDS KJPLDSH	CIPLOSH 16	3–100 W≤Px5	3–25 H≤Sx3	6.00-14.00	4.00-13.00	30
P, Q, S ₉₆ KJPGLDS	20	D≤Qx4	1120/10	10.00-18.00	6.00-17.00	40 50
KJPGLDSH	25	W+D+	H≤150	15.00-23.00	8.00-21.00	ı

O Specify P=0 for W=0, Q=0 for D=0, S=0 for H=0.



Part Number	Part Number		- P]- L -		-	Z] -	(CH/KHetc.)
Alterations	KJP	LS20	-	P15	-	L100	-	Z50	-	СН
Alterations	Cod	е						Sp	ec.	

Alterations	Code	Spec.
Chain Attachment	СН	Loss-proof chain (length 600 mm) is attached to gauge body. • For chains only, refer to P.1845
Engraving of P Dimension	КН	Machines flats on knurled head and engraves P dimension. O Engraved on the reverse side when combined with KHQ and KHS.

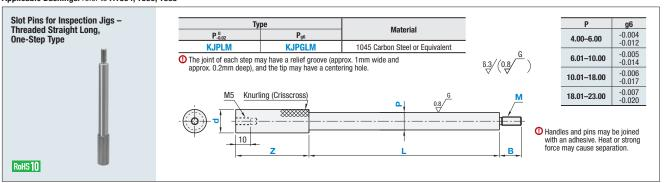
KJPLDS20 - W25 - D50 - H18 - P15 - Q13 - S6 - Z50 - CH										
Alterations	Code	Spec.								
Engraving of Q Dimension	КНО	Machines flats on knurled head and engraves Q dimension. O Applicable to Stepped Straight Long Type only. Engraved on the reverse side when KH and KHS are combined.								
Engraving of S Dimension	KHS	Machines flats on knurled head and engraves S dimension. ① Applicable to Stepped Straight Long Type only. ① Engraved on the reverse side when KH and KHQ are combined.								
Additional Surface Treatment (Black Oxide)	STC	Adds black oxide surface treatment.								

Part Number - W - D - H - P - O - S - Z - (CH/KH...etc.)

Slot Pins for Inspection Jigs

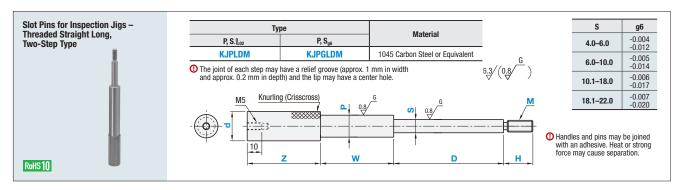
Threaded Straight Long, One-Step / Threaded Straight Long, Two-Step Type

Feature: Suitable when clamping workpiece with depth. **Applicable Bushings:** refer to **P.1834, 1836, 1838**



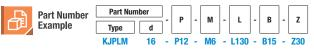
Part Number									1mm In	crement		Available Types					
		P		M (P≥M)						CIGIIGIIL	7	KJF	PLM	KJPGLM			
Туре	d	0.01 mm Increment	IVI (r≥IVI)						L	В		Min. L -100	L101 -145	Min. L -100	L101 -145		
(P _{-0.02})	12	4.00-10.00	4	5	6	8			35–145	5–25		•	_	•	_		
KJPLM	16	6.00-14.00	4	5	6	8	10	S10 12		(M≤B≤Mx3)	30 40	•	•	•	•		
(P ₉₆)	20	10.00-18.00		_	6		10	C10 12	(When P<12, L+B≤100)		50	•	•	•	•		
KJPGLM	25	15.00-23.00	1	5 6 8 10 S10 12			310 12	(When P≥12, L+B≤150)			•	•	•	•			

O S10 is fine thread (pitch 1.25).

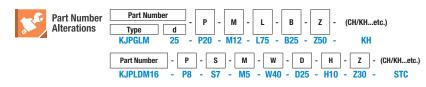


Part Number		Р	S (P>S)	M (S≥M)		Z			
Туре	d	0.01 mm Increment	0.1 mm`Incrément	Selection	W	D	Н	Selection	
P, S _{-0.02}	12	12 5.00–10.00 4.0–9.0 4 5 6 8							
KJPLDM	16	8.00-14.00	7.0-13.0	4 5 6 8 10 S10 12	20–100 (W≤Px5)	20-90 (D≤Sx4)	5–20 (M≤H≤Mx3)	30	
P, Sg6	6 20	10.00-18.00	9.0-17.0	E C 0 10 C10 10	,	(030,4)	(Marianixo)	40 50	
KJPGLDM	25	15.00-23.00	14.0-22.0	5 6 8 10 S10 12		(W+D+H≤150)			

O S10 is fine thread (pitch1.25).







Alterations	Code	Spec.
Chain Attachment	СН	Loss-proof chain (length 600 mm) is attached to gauge body. O For chains only, refer to P.1845
Engraving of P Dimension	КН	Machines flats on knurled head and engraves P dimension. O Engraved on the reverse side when combined with KHS.

Alterations	Code	Spec.			
Engraving of S Dimension		Machines flats on knurled head and engravings engraves S dimension.			
0 5	KHS	Engraved on the reverse side when combined with KH.			
Additional Surface Treatment (Black Oxide)	STC	Adds black oxide surface treatment.			