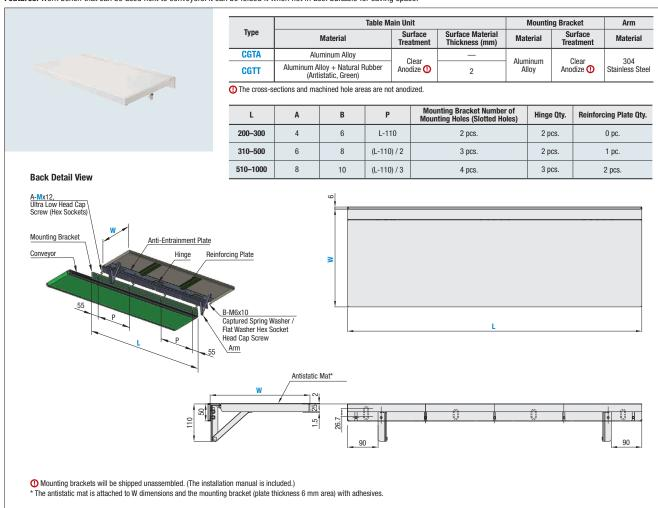
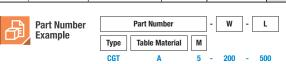
Conveyor Work Benches

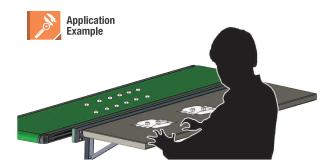
Folding Type

Features: Work bench that can be used next to conveyors. It can be folded it when not in use. Suitable for saving space.



	Part Num	iber		L	Allowable Load (Kgf)	
Туре	Table Material	M (Mounting Screw) Selection	W Selection	10mm Increment		
CGT	A Aluminum		200			
		5 (M5)	300	260-1000	5.0	
	T Antistatic (Green)	6 (M6)	200	260-1000		
			300			

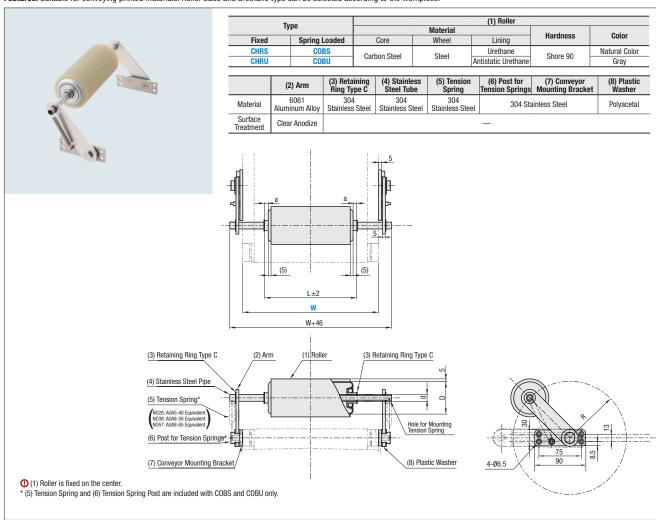




Conveyor Press Rollers

Standard Type

Features: Suitable for conveying printed materials. Roller sizes and urethane type can be selected according to the workpiece.



Part Number		L	W 1mm	D	d	а	R
TYPE	No		Increment				
Fixed	28	113 163 213 263 313 413 513 L≤W	150 - 550	28.6	8.2	3.5	60
CHRS	38			38.1	12.2	5.5	75
CHRU	57			57.2	12.2	6.5	100
Spring Loaded	28			28.6	8.2	3.5	60
COBS	38			38.1	12.2	5.5	75
COBU	57			57.2	12.2	6.5	100



