Support Units (Fixed Side, Round)

Standard

Support Units - Fixed Side, Round Standard

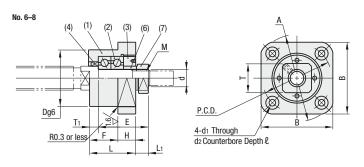
	Туре	Mat	erial	Surface Treatment		
Fixed Side Only	Fixed Side & Support Side SET	(1), (3)	(6), (7)	(1), (3), (6), (7)		
C-BRW	C-BRW-SET	EN 1.1191 Equiv.	EN 1.0038 Equiv.	Black Oxide		

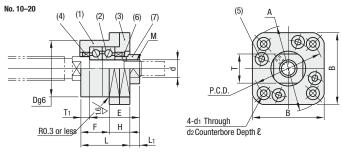
Component Details

Part Name	Qty
Bearing Housing	1
Over Sea Manufactured Angular Contact Bearing Grade 5	1 Set
Cover	1
Oil Seal	2
Hex Socket Head Cap Screw	4
Collar	2
Bearing Nut (with Set Piece)	1
	Bearing Housing Over Sea Manufactured Angular Contact Bearing Grade 5 Cover Oil Seal Hex Socket Head Cap Screw Collar

0 d=6 and 8 come with one Oil Seal 4.

O Do not disassemble 1, 2, 3, 4 and 5, as they must remain assembled. When used together with a MISUMI ball screw, there is one support unit accessory collar spare.





Part Number		Support Side			Н	_	Е	D	_	P.C.D.	В		_			ę.	M (Fine	-	Oil Seal		
Туре	No.	SET	SET	SET	d	L	п	F	_	٦	A	F.G.D.	В	L ₁	L ₁ T ₁	d ₁	d ₂	·	Thread)	'	Applicable Shaft Dia.
	6		6	20	7	13	22	22	35	28	28	5.5	3.5	2.9	5.5	3.5	M6 x 0.75	12	9.5		
	8S]	8	23	9	14	26	28	43	35	35	7	_	3.4	6.5	4	M8 x 1.0	14	10		
	8	- SET (Only when purchased in Sets)	°	23	9	14	20	20	43	33	33	'	4						11.5		
	108		CET.	CET.	10					34	52	42	42						M10 x 1.0	10	12
C-BRW	10		10	27	27 10		29.5	34	52	42	42	7.5	5	4.5	8	4	WITO X 1.0	16	14		
O-DIIW	12		purchased in	12			17		36	54	44	44						M12 x 1.0	19	15	
	15S		15	32	15		36		63	50	52	10	C	5.5	9.5	6	M15 x 1.0	22	19.5		
	15		15	32	13		30	57	03	50	52	10	10 6						20		
	20		20	52	22	30	50	50	85	70	68	8	10	6.6	11	10	M20 x 1.0	30	25		

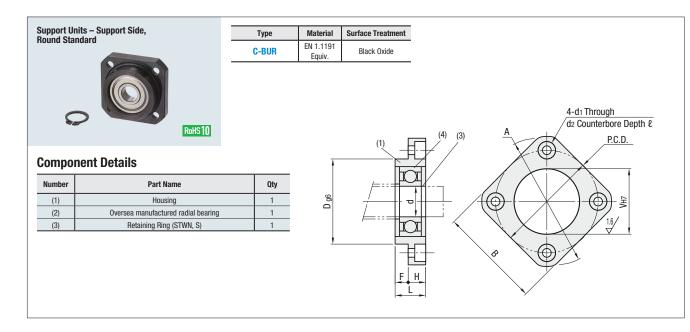


(Fixed-side single type) (SET part type)

① Store Accessories with care since they are required when assembling.

Support Units (Support Side, Round)

Standard



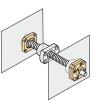
Part Number		d		u	_	D	^	P.C.D.	В	v	4	d	0	Bearing	Retaining Ring	
Туре	No.	a	L	н	-	U	A	F.U.D.	В	•	d ₁	a ₂	·	Part Number Retaining hing		
	6	6	10	6	4	22	36	28	28	17	3.4	6.5		B606ZZ	STWN, S6	
	10	8	12	7	7	5	28	43	35	35	22	3.4	0.0	4	B608ZZ	STWN, S8
C-BUR	12	10	15	′	8	34	52	42	42	26	4.5	8		B6000ZZ	STWN, S10	
0-0011	15	15	17	9	0	40	63	50	52	32	5.5	9.5	5.5	B6002ZZ	STWN, S15	
	20	20	20	11	9	57	85	70	68	47	6.6	11	6.5	B6204ZZ	STWN, S20	



C-BUR10 (Support Side separate item model number)

SET Part Overview

- For customers using in conjunction with fixed side and support side.
- We recommend a SET, which allows the fixed side and support side to be ordered as one set.
- 5% price reduction when ordering in SETs.



SET Part

SET Pa	arts		
Fixed Side Part Number	Support Side Part Number		
C-BRW6	C-BUR6		
C-BRW8S	C-BUR6		
C-BRW8	C-BUR6		
C-BRW10S	C-BUR10		
C-BRW10	C-BUR10		
C-BRW12	C-BUR12		
C-BRW15	C-BUR15		
C-BRW15S	C-BUR15		
C-BRW20	C-BUR20		
	Fixed Side Part Number C-BRW6 C-BRW8 C-BRW10S C-BRW10 C-BRW12 C-BRW15 C-BRW15S		





