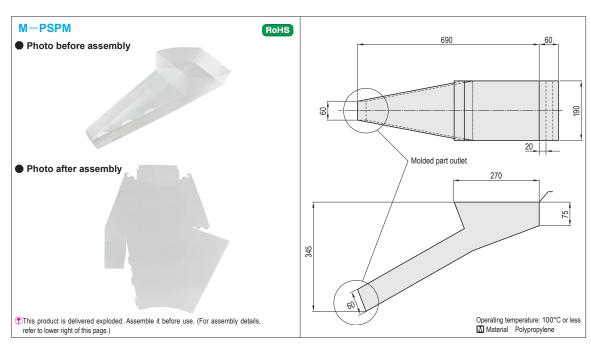
SHOOTER

MAGNET FIXED TYPE SCATTER GUARD



■ Product Shooter

- · It is a tool for conveying molded products to be taken out by dropping to a container, etc.
- Install it in a space under the molding machine according to the location where the molded product is dropped.

• Use it for molded products that are smaller than the outlet size of the shooter.

■ Features

- Dust does not easily adhere thanks to the antistatic effect of polypropylene.
- As it is made of plastic, it can be wiped off if it gets dirty. If the dirt is severe, it can be wiped off with water and a neutral detergent.

Part Number	Unit price	
Part Number	1~9 pcs	
M-PSPM	Quotation	



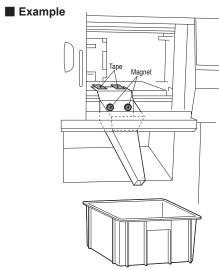
Part Number



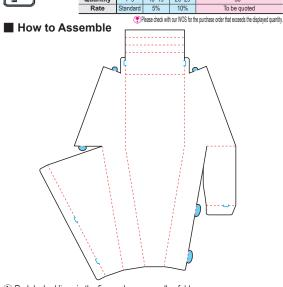






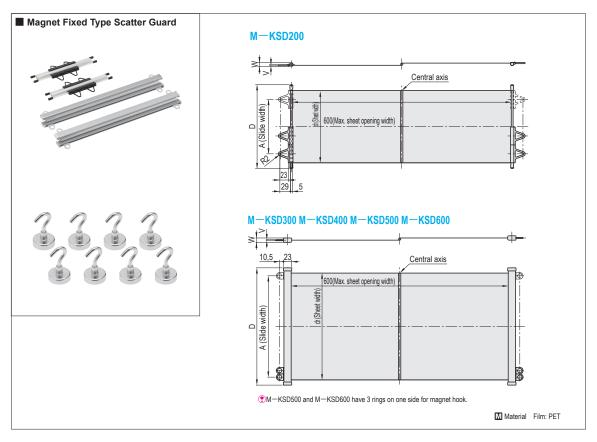


Set it under the molding machine.



(1) Red dashed lines in the figure above are valley folds.

2 Insert the blue margin part shown above into the notch indicated by the blue solid line.



Magnet Fixed Type Scatter Guard

■ Magnet Fixed Type Scatter Guard						
Α	dı	dı W	V	Part Number		Unit price
A	uı			Туре	D	1~3 pcs
149	198	10	3		200	
280	295			3 M-KSD	300	ij
380	395	12	3		400	otai
480	495				500	ă
580	595				600	

Magnet (separate)							
Quantity (pcs)	Material	Part Number	Unit price				
	Waterial	Fait Number	1~3 pcs				
8	Neodymium	M-KSDM8	Quotation				

Comes with two films on operation side and reverse operation side



Part Number

M - KSD - 200M - KSDM8



Quotation

- · Attach four magnets to the molds on both the fixed side and movable side while the operation is stopped before molding.
- Attach the scatter guard to the hook of the magnet to complete installation.

Features

- · Firmly guards the molded parts from scattering.
- The transparent film enables confirmation of the interior.
- It is a type fixed with a magnet, making adjustment, relocation, opening and closing easy.