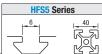
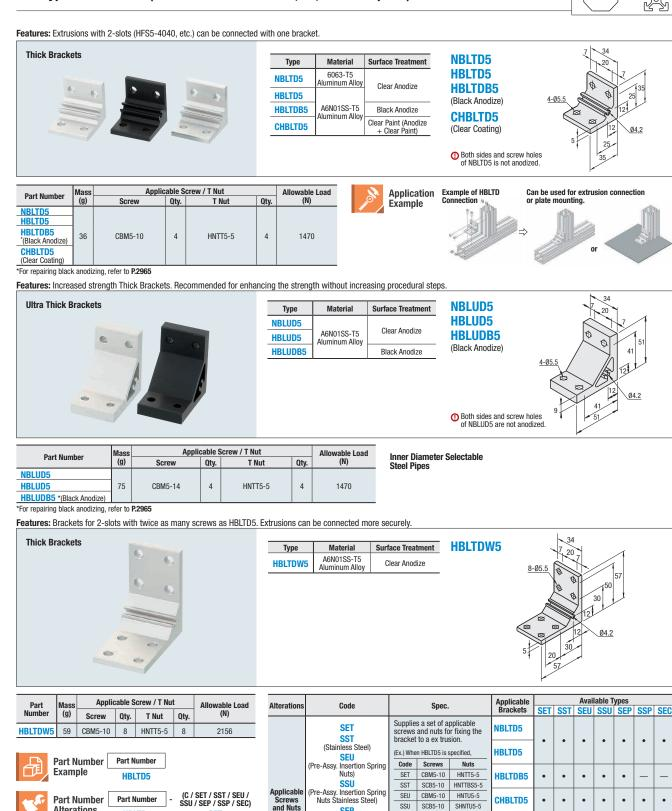
Extruded Brackets for 2 Slots

Aluminum Extrusions

& Brackets

Slot Type: HFS5 Series (Aluminum Extrusions 20, 25, 40 mm Square)





SEP

(Post-Assy, Insertion

Spring Nuts)

SSP

ost-Assy, Insertion Sprin

Nuts Stainless Steel)

SEC

(Captured Washe

Screws Nuts)

SEP CBM5-10 HNTP5-5

SSP SCB5-10 SHNTP5-5

SEC HCBST5-12 HNTT5-5

When specifying other than HBLTD5, check for the applicable

screws and nuts.

O Screws for black anodized parts are HCBMTB (Trivalent Chromate Black). P.2965

O Not RoHS compliant when -SET, -SEU or -SEP other than black anodized parts is specified

Set

Extruded Brackets for 3 Slots

Slot Type: HFS5 Series (Aluminum Extrusions 20, 25, 40 mm Square)

Features: Extrusions with 3-slots (HFS5-2060, etc.) can be connected with one bracket.

Thick Brackets	Туре
0 0 0	HBLTT
0 0	Both side

U DUUI SILLES AITU SCIEW HOLES OF INDLI 15 A

NBLTT5

HBLTT5

Material

6063-T5 Aluminum Alloy

A6N01SS-T5

Aluminum Allo

Dout Number	Mass	Applic	Allowable Load				
Part Number	(g)	Screw	Qty.	Qty. T Nut		(N)	
NBLTT5		CDME 10	6	HNTT5-5	6	1000	
HBLTT5	60	CBM5-10	0	C-61101	Ø	1960	

Features: Numbers of screws are the same as HBLTT5. Extrusions can be connected more securely.

Ultra Thick Brackets	Туре	Material	Surfa
	HBLUT5	A6N01SS-T5 Aluminum Alloy	

Part Number	Mass	Applic	Allowable Load			
Part Number	(g)	Screw	Qty.	T Nut	Qty.	(N)
HBLUT5	119	CBM5-14	6	HNTT5-5	6	1960

Features: Brackets for 3-slots with twice as many screws as HBLUT5. Extrusions can be connected more securely



Part Number	Mass	Appli	cable S	crew / T Nut		Allowable Load	Alterations	Code	Code		
Part Number	(g)	Screw	Qty.	T Nut	Qty.	(N)				of applicable screw	
HBLTTW5	96	CBM5-10	12	HNTT5-5	12	2940		SET	for fixing the br	acket to a extrusio	n.
								SST	(Ex.)	When HBLTT5 is s	pecified,
Part	Numbe	r Part Number						(Stainless Steel)	Code	Screws	Nuts
Exar								SEU (Pre-Assy. Insertion	SET	CBM5-10	HNTT5-5
		HBLTT5						Spring Nuts)	SST	SCB5-10	HNTTBS5-5
								SSU	SEU	CBM5-10	HNTU5-5
								(Pre-Assy. Insertion	SSU	SCB5-10 CBM5-10	SHNTU5-5 HNTP5-5
							Applicable	Spring Nuts	SEP		
			_				Applicable Screws and	Stainless Steel)	SSP	SCB5-10	SHNTP5-5
	Numbe	r Part Number	- (0	C / SET / SST / SEU /	ssu / Si	EP / SSP / SEC)		Stainless Steel) SEP	SSP SEC	SCB5-10 HCBST5-12	SHNTP5-5 HNTT5-5
	Numbe ations	r Part Number HBLTT5	- (0	; / SET / SST / SEU /		EP / SSP / SEC)	Screws and	Stainless Steel) SEP (Post-Assy. Insertion	SSP SEC () When speci	SCB5-10	SHNTP5-5 HNTT5-5 BLTT5, check for
			_ (C			EP / SSP / SEC)	Screws and	Stainless Steel) SEP (Post-Assy. Insertion Spring Nuts)	SSP SEC () When speci	SCB5-10 HCBST5-12 ifying other than H	SHNTP5-5 HNTT5-5 BLTT5, check for
			- (0 - Spec	S	ET	EP / SSP / SEC) licable Brackets	Screws and	Stainless Steel) SEP (Post-Assy. Insertion Spring Nuts) SSP (Post-Assy. Insertion	SSP SEC () When speci	SCB5-10 HCBST5-12 ifying other than H	SHNTP5-5 HNTT5-5 BLTT5, check for
Alter	ations		-	S	ET	licable Brackets	Screws and	Stainless Steel) SEP (Post-Assy. Insertion Spring Nuts) SSP (Post-Assy. Insertion Spring Nuts	SSP SEC () When speci	SCB5-10 HCBST5-12 ifying other than H	SHNTP5-5 HNTT5-5 BLTT5, check for
Alter	cations	HBLTT5	- Spec	S	ET		Screws and	Stainless Steel) SEP (Post-Assy. Insertion Spring Nuts) SSP (Post-Assy. Insertion Spring Nuts Stainless Steel)	SSP SEC () When speci	SCB5-10 HCBST5-12 ifying other than H	SHNTP5-5 HNTT5-5 BLTT5, check for
Alter Alterations Mounting Holes	ations	HBLTT5 Adds taps on a (M5 on Both Sic	- Spec bracket ies, Dep	for cover mounting. th 15 mm)	ET	licable Brackets	Screws and	Stainless Steel) SEP (Post-Assy. Insertion Spring Nuts) SSP (Post-Assy. Insertion Spring Nuts Stainless Steel) SEC	SSP SEC () When speci	SCB5-10 HCBST5-12 ifying other than H	SHNTP5-5 HNTT5-5 BLTT5, check for
Alter	cations	HBLTT5 Adds taps on a	- Spec bracket ies, Dep	for cover mounting. th 15 mm)	ET	licable Brackets HBLTT5	Screws and	Stainless Steel) SEP (Post-Assy. Insertion Spring Nuts) SSP (Post-Assy. Insertion Spring Nuts Stainless Steel)	SSP SEC () When speci	SCB5-10 HCBST5-12 ifying other than H	SHNTP5-5 HNTT5-5 BLTT5, check fo

There's more on the web: misumiusa.com

BLTDW:

BLUD5

BLUDB

.

. .

. .

.

. . ٠ ٠ . ٠

2698

Alterations

C

Misumi

Alterations Code

Nounting Hole: for Cover

HRI TD5

Spec

Adds taps on a bracket

(Mounting screw HCBM

for cover mounting. (M5 on Both Sides,

Depth 15 mm)

SET

Applicable Brackets

NBLTD5

HBLTD5

CHBLTD5

HBLTDW5

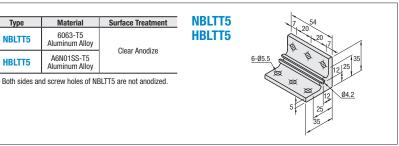
NBLUD5

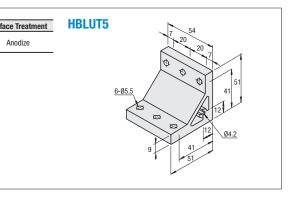
HBLUD5

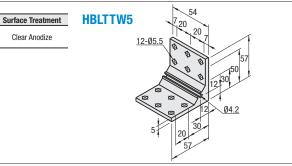


HFS5 Series						

Aluminum Extrusions & Brackets







O Screws for black apprized parts are HCBMTB (Trivalent Chromate Black) P2965 O Not RoHS compliant when -SET. -SEU or -SEP other than black anodized parts is specified